

# On Tuesday, I looked for green.

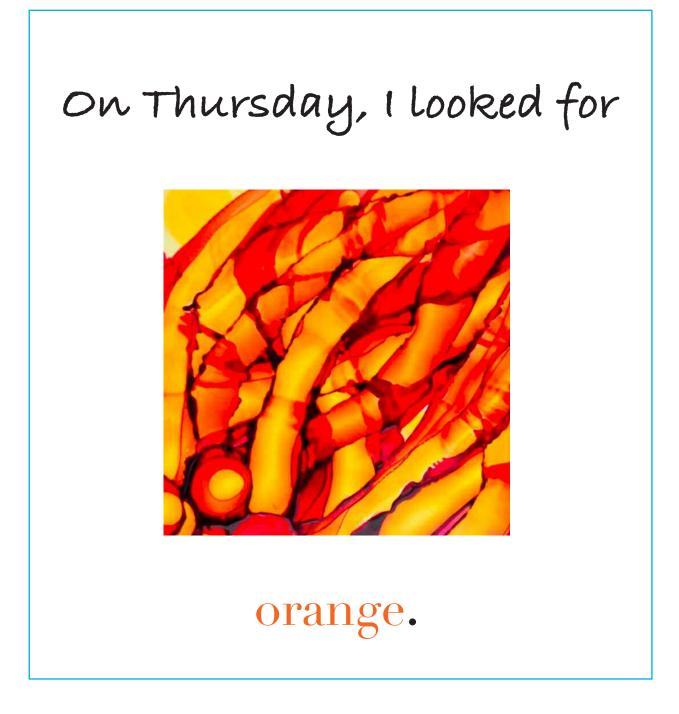
I found \_\_\_\_\_ green things!

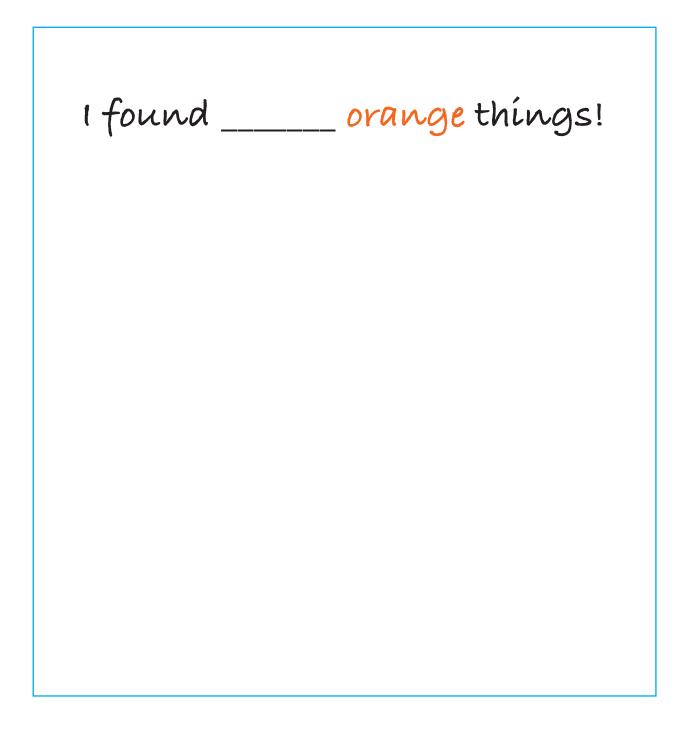
### On Wednesday, I looked for



## midnight.



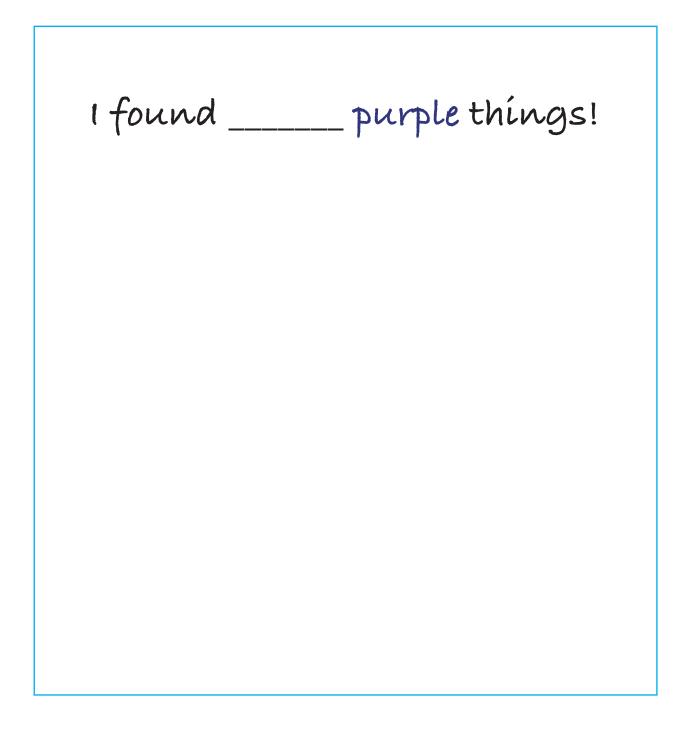




# On Friday, I looked for



### purple.



# On Saturday, I looked for red.

I found red things!	

On Sunday, I counted my whole rainbow of discoveries.

Altogether, I had found \_\_\_\_\_ colorful things!



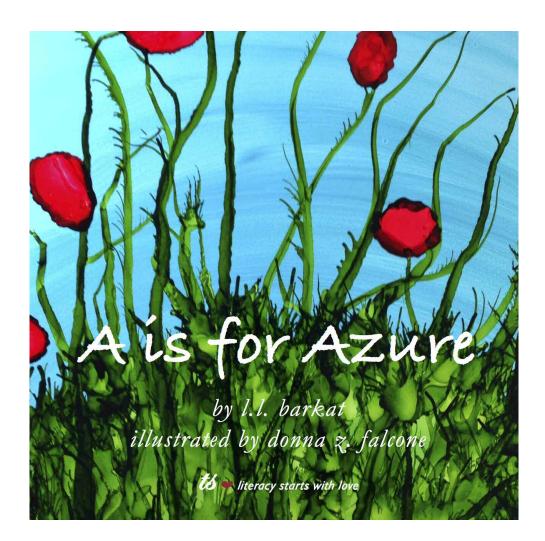
#### How to Use Your Color Counting Book

1. Print the pages.

2. Each day, go on a color walk and look for things that are that day's color. Or, do a color treasure hunt at home or at school.

3. Each day, write or draw what you find—in the space provided on the "I Found" pages. When you're done with your color search, note the total number of items you found. Write the number on the blank line on the "I Found" pages.

4. At the end of the week add up all the colorful things you found!



Art for this color counting book is reproduced from *A Is for Azure: The Alphabet in Colors*, by L.L. Barkat, Illustrated by Donna Z. Falcone